Drinks Dispense And Pure Water Super Speedfit Fittings, Valves and Tubing



INTRODUCING



TUBE IN TUBE TECHNOLOGY

November 2018



The John Guest Group has a long established reputation as a world leading manufacturer of push-fit fittings, tube and other fluid control products. A reputation built on producing consistently high quality products with an ongoing commitment to value engineering and product development.



Quality Manufacture

A commitment to quality is at the heart of the John Guest philosophy.

The strictest control is maintained by virtue of the fact that design and manufacture is carried out in modern purpose built manufacturing centres in West London and at Maidenhead in Berkshire.

Maintaining control over the whole process from initial tool design and tool making through to final assembly and testing ensuring that only products of the highest quality are produced.

The company believe it is this commitment to quality that has led to it receiving prestigious awards from many of the world's leading testing and approvals organisations.

John Guest is a preferred supplier to many international companies.

John Guest offer the widest range of push-fit fittings, tube and other fluid control products for drinks dispense and pure water applications.

The world's first food quality push in fitting, the John Guest range is now over 800 items strong and provides the quickest and most effective of installations. Pushing the tube into the fitting is all that is needed to produce an instant but permanent leakproof connection.

The fittings are just as easy to disconnect and re use without the need for replacement parts.

NSF standard 51 listed products in this catalogue are produced in FDA compliant materials making them especially suitable for potable liquids. Almost all products are also supported by a John Guest declaration of compliance with European Regulation (EC) no. 1935/2004. Selected items can also be used for inert gases such as CO₂.



FAST INSTALLATION TIME 'RIGHT FIRST TIME EVERY TIME' SUITABLE FOR SOFT METAL OR PLASTIC TUBES NO TOOLS NEEDED

QUICK DISCONNECTION

RE-USABLE

SUPERIOR FLOW CHARACTERISTICS

Accepted by almost all the world's beer and beverage producers and by the manufacturers of drinks dispense equipment, John Guest products have quality and performance approvals from leading esting and acceptance authorities.












Je John Guest® Contents

	How to make a connection	05
	Typical Bar Installation	06
	Technical Specification	36

Inch Size Fittings

PI Fittings	Grey acetal for liquids and inert gases.	07 - 12
Polarclean Fittings	Tube in tube coaxial fittings for draught beer dispense systems.	13 - 14
CI Fittings	White acetal for pure water and other potable liquids.	15 - 16
PP Fittings	White polypropylene for pure water and a wide range of applications.	17 - 18
Superseal Fittings	Grey acetal for use with stainless steel tube.	19 - 20
MI Fittings	Brass fittings for beverage dispense applications.	21



Metric to Imperial Adaptors

Metric to Imperial Adaptors Converts metric sizes to inch and inch sizes to metric.

21



Metric Size Fittings

CM Fittings	For drinks and other potable liquids.	22
PM Fittings	Black acetal for liquids and inert gases	23 - 26
PPM Fittings	White polypropylene for pure water and a wide range of applications	28



Valves, LLDPE Tube and Accessories

Angle Stop Valves and Elbow Stop Valves	White and Grey Acetal	28
Shut Off Valves	White polypropylene and grey acetal	29 - 30
Check Valves & Service Valves	Single and Double Check Valves and Service Valves	31 - 32
LLDPE Tube	Inch and metric sizes in 8 colours	33 - 34
Accessories	From Collet Covers to Tube Cutters	35



How Super Speedfit Works

To make a connection, the tube is simply pushed in by hand; the unique patented John Guest collet locking system then holds the tube firmly in place without deforming it or restricting flow.

Materials of construction

'O' ring provides a

leakproof seal

Super Speedfit fittings are made up of three components:

Bodies are produced in an acetal copolymer or polypropylene. 'O' rings are Nitrile rubber or EPDM.

Collets are produced in acetal copolymer or polypropylene with stainless steel teeth.

Grips before it seals

The Collet (gripper) has stainless steel teeth which hold the tube firmly in position while the 'O' ring provides a permanent leakproof seal.

Collet

How to make a connection

Cut the tube square



Cut the tube square and remove burrs and sharp edges. Ensure the outside diameter is free of score marks. For soft or thin walled tube we recommend the use of a tube insert.

Push up to tube stop



Push the tube into the fitting, to the tube stop.

Pull to check secure



Pull on the tube to check it is secure. Test the system before use.

To disconnect

Push in collet and remove tube

Stainless steel teeth

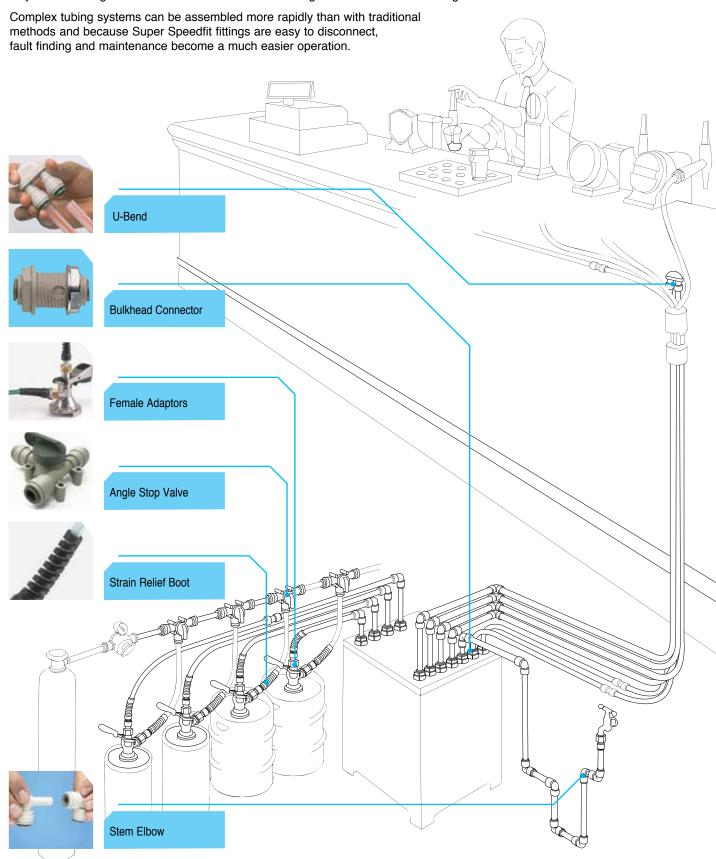
grip the pipe



To disconnect, ensure the system is depressurized, push the collet square against the fitting. With the collet held in this position the tube can be removed.

Typical Bar Installation

Super Speedfit push-in fittings have been designed for a wide range of industrial applications. They provide a fast and secure way of connecting tubes and offer considerable advantages over conventional fittings.



Grey Acetal Fittings

PI fittings offered in sizes 5/32" to 5/8" are manufactured in grey acetal copolymer, making them especially suitable for applications involving foodstuffs and potable liquids. They are however equally suitable for air and inert gases and can be used on N2/CO2 (installed in accordance with The British Beer and Pub Association Code of Practice) mixed gas dispense lines and in pneumatic applications and vacuum.

Technical information shown on page 36.



for liquids & inert gases

STRAIGHT ADAPTOR BSPT Thread



PART NO.	TUBE OD	T	HREAI BSPT	D
PM010401S	5/32	х	1/8	
PM010402S	5/32	X	1/4	
PI010601S	3/16	X	1/8	
PI010602S	3/16	X	1/4	
PI010801S	1/4	X	1/8	
PI010802S	1/4	X	1/4	
PM010801S	5/16	X	1/8	
PM010802S	5/16	X	1/4	
PM010803S	5/16	X	3/8	
PI011202S	3/8	х	1/4	
PI011203S	3/8	х	3/8	
PI011603S	1/2	х	3/8	
PI011604S	1/2	¥	1/2	

STRAIGHT ADAPTOR BSP Thread



PART NO.	TUBE OD	THREAD BSP	
NCPI011211S	.	x 1/8	
NCPI011212S	3/8	x 1/4	

3/8" x 1/4" has special large seal for use with chamfered face ports.

No thread seal on 3/8" x 1/8".

STRAIGHT ADAPTOR

British Nipple Type



PART NO.	OD OD		THREAD BSW
PI0106E5S	3/16	х	1/2 - 24
PI0108E5S	1/4	X	1/2 - 24
PM0108E5S	5/16	X	1/2 - 24
PM0108E6S	5/16	X	9/16 - 24
PI0112E5S	3/8	X	1/2 - 24
PI0112E6S	3/8	X	9/16 - 24

STRAIGHT ADAPTOR NPTF Thread



PART NO.	TUBE OD	T	HREAD NPTF
PM010421S	5/32	х	1/8
PM010422S	5/32	X	1/4
PI010621S	3/16	X	1/8
PI010821S	1/4	X	1/8
PI010822S	1/4	X	1/4
PI010823S	1/4	X	3/8
PM010821S	5/16	X	1/8
PM010822S	5/16	X	1/4
PM010823S	5/16	X	3/8
PI011221S	3/8	X	1/8
PI011222S	3/8	X	1/4
PI011223S	3/8	X	3/8
PI011224S	3/8	X	1/2
PI011623S	1/2	X	3/8
PI011624S	1/2	X	1/2
PI012026S	5/8	X	3/4

STRAIGHT ADAPTOR

BSP Thread



PART NO.	TUBE OD		THREAD BSP
PI010812S	1/4	X	1/4
PI011212S	3/8	X	1/4
PI011213S	3/8	X	3/8
PI011613S	1/2	X	3/8

For use with spot face ports.

STRAIGHT ADAPTOR

MFL Thread



PART NO.	TUBE OD		THREAD MFL
PI0108F4S	1/4	X	1/4
PI0112F4S	3/8	X	1/4
PI0112F5S	3/8	X	5/16
PI0112F6S	3/8	X	3/8
PI0112F8S	3/8	X	1/2
PI0116F8S	1/2	X	1/2
PM0108C5S	5/16	X	1/2 - 16 UN
PI0112C5S	3/8	X	1/2 - 16 UN

OUTLET ADAPTOR

Parallel Thread

 PART NO.
 TUBE OD BSP

 NC128/I12
 3/8 x 1/4



EQUAL ELBOW

PART NO.	TUBE OD	
PM0304S	5/32	
PI0306S	3/16	
PI0308S	1/4	
PM0308S	5/16	
PI0312S	3/8	
PI0316S	1/2	
PI0308S-B	1/4	Blue Collet

RIGID ELBOW

NPTF Thread



PART NO.	TUBE OD	T	HREAD NPTF	
PI480821S	1/4	х	1/8	
PI480822S	1/4	X	1/4	
PI480823S	1/4	X	3/8	
PI481022S	5/16	X	1/4	
PI481023S	5/16	X	3/8	
PI481222S	3/8	X	1/4	
PI481223S	3/8	X	3/8	
PI482024S	5/8	X	1/2	

EQUAL STRAIGHT CONNECTOR



PART NO.	TUBE OD
PM0404S	5/32
PI0406S	3/16
PI0408S	1/4
PM0408S	5/16
PI0412S	3/8
PI0416S	1/2

REDUCING ELBOW



PART NO.	TUBE OD		TUBE OD
PM210804S	5/16	-	5/32
PI211006S	5/16	-	3/16
PI211008S	5/16	-	1/4
PI211206S	3/8	-	3/16
PI211208S	3/8	-	1/4
PI211210S	3/8	-	5/16
PI211610S	1/2	-	5/16
PI211612S	1/2	-	3/8

EQUAL TEE



PART NO.	TUBE OD	
PM0204S	5/32	
PI0206S	3/16	
PI0208S	1/4	
PM0208S	5/16	
PI0212S	3/8	
PI0216S	1/2	

REDUCING STRAIGHT CONNECTOR



PART NO.	TUBE OD		TUBE OD
PI200806S	1/4	-	3/16
PM200804S	5/16	-	5/32
PI201006S	5/16	-	3/16
PI201008S	5/16	-	1/4
PI201206S	3/8	-	3/16
PI201208S	3/8	-	1/4
PI201210S	3/8	-	5/16
PI201608S	1/2	-	1/4
PI201610S	1/2	-	5/16
PI201612S	1/2	-	3/8

STEM ELBOW



PART NO.	STEM		TUBE
	OD		OD
PM220404S	5/32	-	5/32
PI220606S	3/16	-	3/16
PI220808S	1/4	-	1/4
PM220808S	5/16	-	5/16
PI221206S	3/8	-	3/16
PI221208S	3/8	-	1/4
PI221210S	3/8	-	5/16
PI221212S	3/8	-	3/8
PI221616S	1/2	-	1/2

REDUCING TEE



PART NO.	TUBE OD ENDS	TUBE OD BRANCH
PI301208S PI301612S	0/0	- 1/4 - 3/8



Adaptability

SWIVEL ELBOW



PART NO.	TUBE OD	Т	HREAD BSPT
PI090601S	3/16	х	1/8
PI090801S	1/4	X	1/8
PI090802S	1/4	X	1/4
PM090801S	5/16	X	1/8
PM090802S	5/16	X	1/4
PM090803S	5/16	X	3/8
PI091202S	3/8	X	1/4
PI091203S	3/8	X	3/8
PI091603S	1/2	X	3/8
PI091604S	1/2	X	1/2

SWIVEL BRANCH TEE BSPT Thread



PART NO.	TUBE OD	1	HREAD BSPT
PI100601S	3/16	х	1/8
PI100801S	1/4	X	1/8
PI100802S	1/4	X	1/4
PM100801S	5/16	X	1/8
PM100802S	5/16	X	1/4
PM100803S	5/16	X	3/8
PI101202S	3/8	X	1/4
PI101203S	3/8	X	3/8
PI101603S	1/2	X	3/8
DI1016049	1/2	v	1/2

SWIVEL MALE RUN TEE BSPT Thread



PART NO.	TUBE OD	T	HREAD BSPT
PI110601S	3/16	х	1/8
PI110801S	1/4	X	1/8
PI110802S	1/4	X	1/4
PM110801S	5/16	X	1/8
PM110802S	5/16	X	1/4
PM110803S	5/16	X	3/8
PI111202S	3/8	X	1/4
PI111203S	3/8	X	3/8
PI111603S	1/2	X	3/8
PI111604S	1/2	X	1/2

SWIVEL ELBOW

NPTF Thread



PART NO.	TUBE OD	Т	HREAD NPTF	
PM090421S	5/32	X	1/8	
PM090422S	5/32	X	1/4	
PI090621S	3/16	X	1/8	
PI090821S	1/4	X	1/8	
PI090822S	1/4	X	1/4	
PM090821S	5/16	X	1/8	
PM090822S	5/16	X	1/4	
PM090823S	5/16	X	3/8	
PI091222S	3/8	X	1/4	
PI091223S	3/8	X	3/8	
PI091623S	1/2	X	3/8	
PI091624S	1/2	X	1/2	

SWIVEL BRANCH TEE NPTF Thread



PART NO.	TUBE OD					
PM100421S	5/32	х	1/8			
PM100422S	5/32	х	1/4			
PI100621S	3/16	х	1/8			
PI100821S	1/4	x	1/8			
PI100822S	1/4	х	1/4			
PM100821S	5/16	х	1/8			
PM100822S	5/16	x	1/4			
PM100823S	5/16	х	3/8			
PI101222S	3/8	х	1/4			
PI101223S	3/8	х	3/8			
PI101623S	1/2	х	3/8			
PI101624S	1/2	х	1/2			

SWIVEL MALE RUN TEE NPTF Thread



PART NO.	TUBE OD	THREAD NPTF	
PM110421S	5/32	х	1/8*
PM110422S	5/32	X	1/4*
PI110621S	3/16	X	1/8
PI110821S	1/4	X	1/8
PI110822S	1/4	X	1/4
PM110821S	5/16	X	1/8*
PM110822S	5/16	X	1/4
PM110823S	5/16	X	3/8*
PI111222S	3/8	X	1/4
PI111223S	3/8	X	3/8
PI111623S	1/2	X	3/8*
PI111624S	1/2	X	1/2*

* Obtained by using an Equal Tee shown on page 3 and a Stem Adaptor, shown on page 11.

John Guest Adaptability

Standard Super Speedfit products can be coupled together to form integral new fittings.



STRAIN RELIEF BOOT



PART NO.	SIZE
NC2447	3/8"
NC2448	1/2"

To suit most 3/8" or 1/2" fittings.

The Strain Relief Boot has been developed to reduce the potential strain on the tubing. The Boot limits the bend radius of the tube, preventing it from kinking.



Female Adaptors

4 Tube Sizes 5 Thread Forms 10 Thread Sizes



FEMALE ADAPTOR





PART NO.	TUBE OD		THREAD BSP
PI451014FS	5/16	х	1/2
PI451015FS	5/16	X	5/8
PI451213S	3/8	X	3/8
PI451214FS	3/8	X	1/2
PI451215FS	3/8	X	5/8
PI451613S	1/2	X	3/8
PI451615FS	1/2	X	5/8

FEMALE ADAPTOR





PART NO.	TUBE OD	1	HREAD BSP)
PI451014CS	5/16	х	1/2	
PI451015CS	5/16	X	5/8	
PI451214CS	3/8	X	1/2	
PI451215CS	3/8	X	5/8	
PI451614CS	1/2	X	1/2	
PI451615CS	1/2	X	5/8	
PI451616CS	1/2	x	3/4	

FEMALE ADAPTOR British Whitworth Thread





PART NO.	OD		BSW	
PM4508E5S	5/16	х	1/2 - 24	
PI4512E6S	3/8	Х	9/16 - 24	

FEMALE ADAPTOR

UNS Thread





PM4508C5S	5/16	х	1/2 - 16	
PI4512C5S	3/8	X	1/2 - 16	
PI4516C5S	1/2	х	1/2 - 16	

FEMALE ADAPTOR

NPTF Thread





PART NO.	TUBE		THREAD NPTF	
PI450822S	1/4	х	1/4	
DI451222S	3/8	v	1/4	

FEMALE ADAPTOR





PART NO	TUBE OD	THREAD BSP	
NCPI451214CS	3/8	X	1/2

Typically used on beer outlet/gas inlet of keg couplers. Cone supports 'Top Hat' type Duck Bill Valve.

FEMALE ADAPTOR

FFL Thread





PART NO.	OD		FFL FFL	
PM4508F4S	5/16	X	1/4	
PI4512F4S	3/8	X	1/4	
PI4512F6S	3/8	x	3/8	

1/4 (FFL) corresponds to a 7/16 UNF 3/8 (FFL) corresponds to a 5/8 UNF

TAP ADAPTOR

BSP Thread





PART NO.	TUBE OD	1	HREAD BSP	
CI320814S	1/4	X	1/2	
CI320816S	1/4	X	3/4	
CI321214S	3/8	X	1/2	
CI321216S	3/8	X	3/4	

Not suitable for air

TAP ADAPTOR BSP Thread - Flat End





	OD		DOI
CI320816FS	1/4	х	3/4
CISSASIEEC	2/0	v	2/4

Not suitable for air

TAP ADAPTOR

UNS Thread





UNS

CI3208U7S	1/4	X	7/16 - 24
CI3210U7S	5/16	X	7/16 - 24
CI3212U7S	3/8	X	7/16 - 24

Not suitable for air

KEG BEER OUTLET ADAPTOR



PART NO.	TUBE OD	THREAD BSP

PI561214CS 3/8 x 1/2

KEG GAS INLET ADAPTOR



ALC: NO.		
ART NO.	TUBE	THREAD
	OD	BSP

PI561214CS-NRV2 3/8 x 1/2

THREE WAY DIVIDER



PART NO.

TUBE ODTUBE OD INLET OUTLET

PI491612S PI491616S 1/2 - 1/2

REDUCING BULKHEAD CONNECTOR



TUBE PI121208S 3/8 - 1/4 NC2429 - 6mm 1/4"

STEM ADAPTOR

British Nipple Type



THREAD PART NO. PM0508E6S 5/16 x9/16 - 24 PI0512E5S 3/8 x 1/2 - 24 PI0512E6S 3/8 x 9/16 - 24

THREE WAY DIVIDER



PART NO.

TUBE OD TUBE OD OUTLET INLET

PI491212S-R 3/8" - 3/8"

STEM ADAPTOR

BSPT Thread



PART NO.	STEM OD	Т	HREAD BSPT	
PI050601S	3/16	X	1/8	
PI050801S	1/4	X	1/8	
PI050802S	1/4	X	1/4	
PM050801S	5/16	X	1/8	
PM050802S	5/16	X	1/4	
PM050803S	5/16	X	3/8	
PI051202S	3/8	X	1/4	
PI051203S	3/8	X	3/8	
PI051603S	1/2	X	3/8	
PI051604S	1/2	X	1/2	

TUBE TO HOSE STEM



PART NO.	STEM OD		HOSE ID
PI250806S	1/4	-	3/16
PI250808S	1/4	-	1/4
PI250810S	1/4	-	5/16
PI251006S	5/16	-	3/16
PI251008S	5/16	-	1/4
PM250808S	5/16	-	5/16
PI251012S	5/16	-	3/8
PI251208S	3/8	-	1/4
PI251210S	3/8	-	5/16
PI251212S	3/8	-	3/8
PI251216S	3/8	-	1/2
PI251612S	1/2	-	3/8
PI251616S	1/2	-	1/2

TWO-WAY DIVIDER



PART NO.	OD
PI2308S	1/4
PM2308S	5/16
PI2312S	3/8
PI2316S	1/2

STEM ADAPTOR



PART NO.	STEM OD	1	HREAD BSP
PM050812S	5/16	x	1/4
PI051212S	3/8	X	1/4
PI051213S	3/8	Y	3/8

TUBE TO HOSE STEM Long Version



PART NO.	STEM OD	HOSE ID	
PI251012SL	5/16	- 3/8	
PI251212SL	3/8	- 3/8	

UNEQUAL TWO-WAY DIVIDER



PART NO.

PART NO.

PM1204S

PI1206S

PI1208S

PM1208S

PI1212S

PI1216S

TUBE OD TUBE OD INLET **OUTLET**

5/32

3/16

1/4

5/16

3/8

1/2

PI241210S 3/8 - 5/16

BULKHEAD CONNECTOR

STEM ADAPTOR

NPTF Thread



PI051624S

1			
PART NO.	STEM OD		THREAD NPTF
PM050421S	5/32	х	1/8
PM050422S	5/32	X	1/4
PI050621S	3/16	X	1/8
PI050821S	1/4	X	1/8
PI050822S	1/4	X	1/4
PI050823S	1/4	X	3/8
PM050821S	5/16	X	1/8
PM050822S	5/16	X	1/4
PM050823S	5/16	X	3/8
PI051222S	3/8	X	1/4
PI051223S	3/8	X	3/8
PI051623S	1/2	¥	3/8

1/2 x 1/2

TUBE TO HOSE ELBOW



PART NO.	STEM OD		HOSE ID
PI290808S	1/4	-	1/4
PI290810S	1/4	-	5/16
PI291008S	5/16	-	1/4
PM290808S	5/16	-	5/16
PI291208S	3/8	-	1/4
PI291210S	3/8	-	5/16

Adaptors to convert to Metric sizes are shown on page 19.

ENLARGER



PI131012S 3/8 5/16 PI131216S 1/2 -3/8

OFFSET CONNECTOR



TUBE OD TUBE OD

NC641 1/2 -5/16

COOLING MANIFOLD



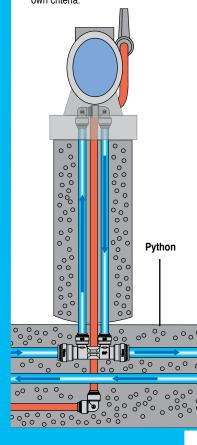
TUBE SIZE TUBE SIZE PART NO. **ENDS BRANCHES**

NC2183 15mm 3/8"

Intended for use on a 15mm Water Recirculation System.

A 4mm restriction between the two 15mm ports directs a proportion of recirculation water around a 3/8" looped spur.

Performance characteristics are dependent on a number of variables so it is recommended that suitability is assessed against the customer's own criteria.



REDUCER



PART NO.	STEM OD		TUBE OD
PI060605S	3/16	-	5/32
PI061006S	5/16	-	3/16
PI061008S	5/16	-	1/4
PI061206S	3/8	-	3/16
PI061208S	3/8	-	1/4
PI061210S	3/8	-	5/16
PI061610S	1/2	-	5/16
PI061612S	1/2	-	3/8

U-BEND



TUBE OD PART NO. PIUB12S 3/8 PIUB16S 1/2

CROSS



PART NO. OD PI4712S 3/8

PLUG



PART NO. PM0804S 5/32 PI0806S 3/16 PI0808S 1/4 PM0808S 5/16 PI0812S 3/8 PI0816S 1/2

DISPENSING VALVE ELBOW



PART NO. TUBE NC356-02

END STOP



11		
PART NO.	TUBE OD	
PI4608S	1/4	
PI4612S	3/8	

DISPENSING VALVE STEM





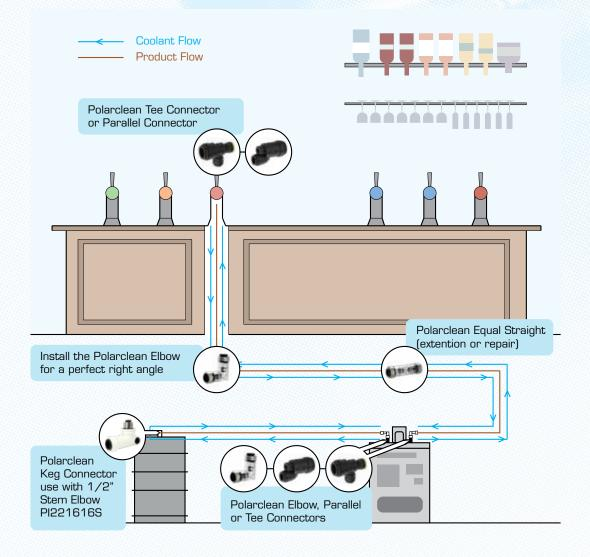


TUBE IN TUBE TECHNOLOGY

The John Guest range of tube-in-tube technology has recently been extended to further satisfy the requirements of a draught beer dispense system, from beer barrel to tap. A tube-in-tube system can help maintain critical temperature conditioning of beer or beverage in the pipeline by enabling each product tube to be fully enveloped by recirculating coolant, usually either water or a water glycol blend, over the entire pipeline length. Subject to system configuration, this may offer significant benefits to the retail outlet, brand owner and consumer when compared to a traditional draught dispense system or packaged product restriction.

System Benefits

- Consistent temperature at pour to brand specification / customer satisfaction
- Extra cold temperature capability without necessity of a coldroom or secondary cooling device & associated running / maintenance costs & space utilisation
- Microbiological activity is reduced at low temperature & product quality is less prone to microbial related complaints e.g. 'off flavours', beer fobbing, subject to an appropriate cleaning regime. Less waste means more revenue per barrel
- Genuine draught dispense where not previously a viable option



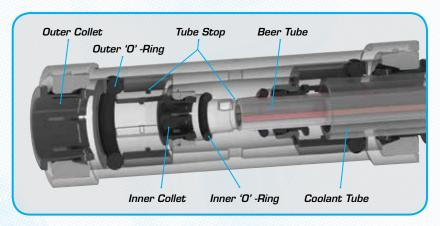
Polarclean Working Pressures and Temperatures

Water 5 Bar at 30°C Max

Minimum Temperature -5°C* [internal fluids must not be permitted to freeze]

* At sub zero temperatures material strength reduces. Extra care should be taken to avoid abusive handling & impact at lower temperatures.

TO MAKE A POLARCLEAN CONNECTION








For transparent connectors:

- 1. Push beer tube up to tube stop. Visually confirm correct tube positioning and pull to check connection is secure.
- 2. Push the coolant tube up to the tube stop. Visually confirm correct tube positioning and pull to check connection is secure.
- 3. Connect beer supply and check for leakages.
- 4. Connect coolant supply and check for leakages.

TO DISCONNECT A POLARCLEAN CONNECTION





For transparent connectors:

- 1. Ensure both beer and coolant lines are depressurised. Push and hold the outer collet square against the face of the fitting whilst withdrawing the coolant tube.
- 2. Fit the Coaxial Collet Release Tool (NC2654) over the beer tube and slide into the Coaxial Connector until square against the inner collet. Depress the inner collet whilst withdrawing beer tube.
- 3. Remove Release Tool.

NOTE: For non-transparent coaxial connectors the beer tube passes through the connector without interuption.

POLARCLEAN RANGE

NOTE: ALL 'OUTER' COAXIAL COOLANT TUBES ARE 18MM DIAMETER.

EQUAL STRAIGHT CONNECTOR



PART NO IER TUBE

NC2617

EQUAL ELBOW CONNECTOR



INNER TUBE OD

NC2618 3/8

REDUCING ELBOW CONNECTOR



INNER TUBE OD (RED COLLET)

NC2635 3/8

KEG CONNECTOR



Typically used with PI221616S at side inlet.

KEG COUPLER BSP THREAD PART NO. **INNER TUBE** SIDE INLET TUBE OD NC2793

TEE CONNECTOR



INNER TUBE **BRANCH TUBE**

NC909

PARALLEL CONNECTOR



BRANCH TUBE PART NO. INNER TUBE OD

NC2546 1/2

INTERNAL COLLET **RELEASE TOOL**

BARBED COOLER SPIGOT



NC2654

PART NO.

NC2742 18MM

White Acetal Fittings

CI inch size fittings are manufactured in white acetal. With a food grade EPDM 'O' ring, they have been developed for the water industry but are equally suitable for other potable liquids. They are also recommended for intermittent hot water applications.

Selected items are available with red or blue collets.

The CI Range is NOT suitable for compressed air and vacuum applications. For these situations we recommend the PI Range on pages 07 - 12.

Working Pressures and Temperatures

Water 10 BAR at 20°C

7 BAR at 65°C intermittent hot water

Other technical information is shown on page 36.

EQUAL STRAIGHT CONNECTOR



PART NO.	TUBE OD	
CI0408W	1/4	
CI0412W	3/8	

STRAIGHT ADAPTOR NPTF Thread



PART NO.	TUBE OD		THREAD NPTF
CI010821W	1/4	х	1/8
CI010822W	1/4	X	1/4
CI010823W	1/4	X	3/8
CI011222W	3/8	X	1/4

EQUAL ELBOW



PART NO.	TUBE OD	
C10308W	1/4	
CI0312W	3/8	
CI0308WB	1/4	Blue Collet
CI0312WB	3/8	Blue Collet
CI0312WR	3/8	Red Collet

STEM ELBOW



CI220808WB 1/4 - 1/4 Blue Collet CI221212WB 3/8 - 3/8 Blue Collet CI220808WR 1/4 - 1/4 Red Collet CI221212WR 3/8 - 3/8 Red Collet

PART NO. TUBE THREAD OD NPTF

	OD		NPIF	
CI480821W	1/4	х	1/8	
CI480822W	1/4	X	1/4	
CI480823W	1/4	X	3/8	
CI481222W	3/8	X	1/4	
CI480821WB	1/4	X	1/8	Blue Collet

EQUAL TEE




PART NO.	TUBE OD	
CI0208W	1/4	
CI0212W	3/8	
CI0208WB	1/4	Blue Collet

STEM TEE



BRANCH STEM TEE



BULKHEAD CONNECTOR



FEMALE CO	ONNEC.	TOR	BSP Thread
0			
PART NO.	TUBE OD	THRE/ BSP	
CI450814FW	1/4 >	1/2	



for pure water and potable liquids

Pure Water & potable liquids

FEMALE ADAPTOR

NPTF Thread



PART NO.

TUBE THREAD OD NPTF

CI451222W

3/8 x 1/4

STEM ADAPTOR

NPTF Thread



PART NO.	STEM OD		THREAD NPTF	
CI050821W	1/4	х	1/8	
CI050822W	1/4	X	1/4	
CI051222W	3/8	X	1/4	
CI051223W	3/8	v	3/2	

REDUCER



PART NO. STEM TUBE

CI061208W 3/8 - 1/4

BARB CONNECTOR

Superseal X Barb



PART NO. SUPERSEAL TUBE OD ID

CI270808W 1/4 - 1/4

TUBE TO HOSE ELBOW



PART NO. STEM OD

HOSE ID

CI291208W 3/8 - 1/4

TAP ADAPTOR





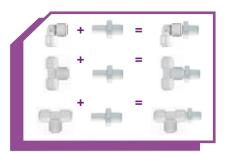
PART NO.

TUBE THREAD OD UNS

CI3212U7FW 3/8 x 7/16

John Guest Adaptability

Standard **Super Speedfit** products can be coupled together to form integral new fittings.





Polypropylene Fittings

The PP Range of inch size push-in fittings is produced in white polypropylene and fitted with EPDM seals.

Polypropylene has the advantage of being more chemically resistant than acetal.

Working Pressures and Temperatures
Water 10 Bar at 20 °C
4 Bar at 60 °C Minimum Temperature

Other technical information is shown on page 36.

STRAIGHT ADAPTOR NPTF Thread



PART NO.	TUBE OD		THREAD NPTF
PP010821W	1/4	-	1/8
PP010822W	1/4	-	1/4
PP010823W	1/4	-	3/8
PP010824W	1/4	-	1/2
PP011222W	3/8	-	1/4
PP011223W	3/8	-	3/8
PP011224W	3/8	-	1/2
PP011623W	1/2	-	3/8
PP011624W	1/2	-	1/2

EQUAL TEE



PART NO.	TUBE OD	
PP0208W	1/4	
PPM0208W	5/16	
PP0212W	3/8	
PP0216W	1/2	
DD0308W_B	1//	Blue Colle

REDUCING ELBOW



PART NO.	TUBE OD	TUBE OD
PP211008W PP211208W	5/16 - 3/8 -	1/4 1/4
PP211612W	1/2 -	3/8

REDUCING TEE



PART NO.	TUBE OD END	TUBE OD END	TUBE OD BRANCH
PP30080812W	1/4	1/4	3/8
PP30120812W	3/8	1/4	3/8
PP30121208W	3/8	3/8	1/4
PP301612W	1/2	1/2	3/8

STEM ELBOW



PART NO.	OD		OD	
PP220808W	1/4	-	1/4	
PPM220808W	5/16	-	5/16	
PP221208W	3/8	-	1/4	
PP221212W	3/8	-	3/8	
PP221616W	1/2	-	1/2	
PP221212W-B	3/8	-	3/8	Blue Collet

EQUAL STRAIGHT CONNECTOR



PART NO.	TUBE OD
PP0408W	1/4
PPM0408W	5/16
PP0412W	3/8
PP0416W	1/2

STEM TEE



	END	END	BRANCH	
PART NO.	TUBE OD	TUBE OD	TUBE OD	

RIGID ELBOW



PART NO.	TUBE OD		THREAD NPTF	
PP480821W	1/4	X	1/8	
PP480822W	1/4	X	1/4	
PP480823W	1/4	X	3/8	
PP481222W	3/8	X	1/4	
PP481223W	3/8	X	3/8	
PP481623W	1/2	х	3/8	

REDUCING STRAIGHT CONNECTOR



	Ma	,
PART NO.	TUBE OD	TUBE OD
PP201208W PP201612W	3/8 1/2	- 1/4 - 3/8

EQUAL ELBOW



PART NO.	TUBE OD	
PP0308W	1/4	
PPM0308W	5/16	
PP0312W	3/8	
PP0316W	1/2	
PP0308W-B	1/4	Blue Collet

BULKHEAD CONNECTOR



Inch size white polypropylene for pure water and a wide range of applications

REDUCING BULKHEAD CONNECTOR



PART NO.

TUBE OD

PP121208W

FEMALE ADAPTOR

1/4

NPTF Thread



PART NO.

THREAD PP450821W 1/8

PP450822W PP451222W PP451223W

1/4 1/4 3/8 1/4 Х 3/8 X 3/8

TAP ADAPTOR

UNS Thread



PP3208U7W

PP3212U7W

x 7/16 - 24 3/8 x 7/16 - 24

STEM ADAPTOR

NPTF Thread



PART NO.	STEM OD		THREAD NPTF	
PP050821W	1/4	х	1/8	
PP050822W	1/4	X	1/4	
PP051222W	3/8	X	1/4	
PP051223W	3/8	X	3/8	
PP051623W	1/2	X	3/8	
PP051624W	1/2	х	1/2	

REDUCER



THREE WAY DIVIDER



TUBE OD INLET OUTLET

PP491208W* 3/8

UNEQUAL DIVIDER



PART NO. TUBE PP241208W 1/4

TUBE

OD

3/8

DIVIDER

PP2312W



PART NO.

PLUG



PART NO. STEM PP0808W 1/4 PPM0808W 5/16 PP0812W 3/8 PP0816W 1/2

TWO WAY DIVIDER



fitting improved UV resistance and suitable for a wide variety of applications.

OD

3/8

PP2308E 1/4

TUBE TO HOSE STEM



PART NO.	STEM OD		HOSE ID	
PP251212W	3/8	-	3/8	
PP251216W	3/8	-	1/2	
PP251612W	1/2	-	3/8	
PP251616W	1/2	-	1/2	

END STOP



PP4608W 1/4

Superseal Fittings

For use with Stainless Steel

Superseal is a special fitting designed to provide extra grip on hard steel, stainless steel and other polished metal tubing.

The Superseal design features a collet with integrally moulded stainless steel teeth similar to the standard Super Speedfit design, but incorporating an additional hand-operated nut and wedge shaped plastic washer to apply extra pressure to the collet and the double 'O' ring seals. This ensures that the collet teeth bite thoroughly into the tube to provide grip while at the same time, compressing the 'O' rings to further enhance sealing.

Like other John Guest fittings Superseal is suitable for potable liquids and other food quality applications.

Technical information shown on page 36.



Superseal X

Superseal

Superseal X



THREAD

1/4

1/4



SUPERSEAL PART NO. SM410808E

5/16

STRAIGHT CONNECTOR





PART NO.

SM010812S

SM0108F4S

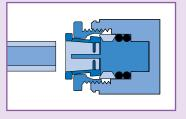
SUPERSEAL

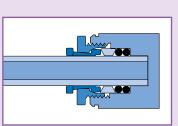
5/16

BSP Thread



SUPERSEAL SPEEDEIT PART NO. OD SM040808S 5/16 5/16 SI041012S 5/16 3/8 SI041016S 5/16 1/2 SI041210S 3/8 5/16 SI041212S 3/8 3/8 SI041216S 3/8









STRAIGHT ADAPTOR Whitworth Thread



5/16



for use with

stainless steel tube

ELBOW

Superseal X Superseal



PART NO.	SUPERSEAL OD	5	OD OD
SM400808S	5/16	-	5/16
SI401210S	3/8	-	5/16
SI401212S	3/8	-	3/8

BARB CONNECTOR



PART NO.	SUPERSEA OD	L	TUBE ID
SI270808S SI271008S	1/4 5/16	-	1/4 1/4
SI271208S	3/8	-	1/4

ELBOW

Superseal X Speedfi



PART NO.	SUPERSEAL OD	SPEEDFIT OD
SI030812S	1/4 -	3/8
SM030808S	5/16 -	5/16
SI031012S	5/16 -	3/8
SI031210S	3/8 -	5/16
SI031212S	3/8 -	3/8

STRAIGHT CONNECTOR



NC2301	1/2" -	15mm
PART NO.	SUPERSEAL OD	SPEEDFIT OD

BULKHEAD CONNECTOR

Superseal X Speedfit



SM120808S	5/16 -	5/16	
PART NO.	SUPERSEAL OD	SPEEDFIT OD	

FLOW BEND CONNECTOR

Superseal X Speedfit



PART NO.	SUPERSEAL OD	SPEEDFIT OD	
SM420808S	5/16 -	5/16	
SI421012S	5/16 -	3/8	
SI421210S	3/8 -	5/16	
SI421212S	3/8 -	3/8	


SUPERSEAL SPANNER



SPAN1

John Guest Adaptability

Standard **Super Speedfit** products can be coupled together to form integral new fittings.





Brass Fittings for beverage dispense applications

Designed for use in coffee brewing equipment, dispensing and vending machine applications. The fittings are manufactured in brass with a polypropylene collet and a food grade EPDM 'O' ring.

Working Pressures and Temperatures

Water 10 Bar at 20°C 4 Bar at 60°C

Minimum Temperature 1°C

Other technical information is shown on page 36.





BRASS FEMALE CONNECTOR

FFL Thread



PART NO.	TUBE OD	THREAD FFL
MI4508F4S	1/4	x 1/4
MI4512F4S	3/8	x 1/4
MIAETOEGG	2/0	v 2/0

1/4 (FFL) corresponds to a 7/16 UNF 3/8 (FFL) corresponds to a 5/8 UNF

BRASS FEMALE CONNECTOR

GH Threa



PART NO.	TUBE OD	THREAD GH
NCOOOO	4/4	0/4

A stem elbow shown on page 08 will provide a neat 90° installation. The tube can be orientated in any direction.

BRASS POLYPROPYLENE FEMALE CONNECTOR BSPP Thread



PART NO.	TUBE OD	THREAD BSPP
NC2145	1/4	x 3/4
NC2240	3/8	v 3/4

Metric to Imperial Adaptors

STRAIGHT CONNECTOR



NC462	15mm	-	1/2"	
	OD		OD	
PART NO.	TUBE		TUBE	

STEM TO TUBE ADAPTOR



PART NO.	STEM OD		TUBE OD	
NC2164	15mm	-	3/8"	
NC2173	1/2"	_	15mm	

ADAPTOR TEE



ART NO.	TUBE OD END	TUBE OD BRANCH
IC869	15mm	3/8"

STRAIGHT CONNECTOR



PART NO.	SUPERSEAL OD		SPEEDFIT OD	
NC2301	1/2"		15mm	

STEM TO HOSE CONNECTOR



STEM TO STEM ADAPTOR



UNEQUAL STRAIGHT CONNECTOR



NC2511	15mm	-	3/8"	
PART NO.	TUBE OD		TUBE OD	

TUBE TO HOSE CONNECTOR



CM Fittings for drinks and other potable liquids

CM range of metric size fittings are manufactured in acetal. With a food grade EPDM 'O' ring, they have been developed for the water industry but are equally suitable for other potable liquids. They are also recommended for intermittent hot water applications.

The CM Range is NOT suitable for compressed air and vacuum applications. For these situations we recommend the PI Range on pages 7 - 12 and the PM Range on Pages 23 - 26.

Working Pressures and Temperatures

Water 10 BAR at 20°C

7 BAR at 65°C intermittent hot water


Other technical information is shown on page 36.















Black Acetal Fittings

The PM Range of metric size fittings is manufactured in black acetal copolymer with food grade nitrile 'O' rings. Being especially produced for foodstuff and potable liquids, they are equally suitable for air and inert gases and can therefore be used on N2/CO2 (installed in accordance with the Brewers and Licensed Retailers Association code of practice) mixed gas dispense lines and pneumatic applications and vacuum.

Technical Information shown on page 36.



STRAIGHT ADAPTOR

BSP Thread



_			
PART NO.	TUBE OD		THREAD BSP
PM010411E	4	x	1/8
PM010412E	4	X	1/4
PM010511E	5	X	1/8
PM010512E	5	X	1/4
PM010611E	6	X	1/8
PM010612E	6	X	1/4
PM010811E	8	X	1/8
PM010812E	8	X	1/4
PM010813E	8	X	3/8
PM011012E	10	X	1/4
PM011013E	10	X	3/8
PM011014E	10	X	1/2
PM011213E	12	X	3/8
PM011214E	12	X	1/2
PM011513E**	15	X	3/8
PM011514E	15	X	1/2
PM011516E *	15	X	3/4
PM011814E	18	X	1/2
PM012216E	22	X	3/4

- * No thread seal
- ** New

STRAIGHT ADAPTOR

BSPT Thread



PART NO.	TU O		THREAD BSPT
PM010401E	4	х	1/8
PM010402E	4	X	1/4
PM010501E	5	X	1/8
PM010502E	5	X	1/4
PM010601E	6	X	1/8
PM010602E	6	X	1/4
PM010801E	8	X	1/8
PM010802E	8	X	1/4
PM010803E	8	X	3/8
PM011002E	10	X	1/4
PM011003E	10	X	3/8
PM011004E	10	X	1/2
PM011203E	12	X	3/8
PM011204E	12	X	1/2
PART NO.	TUBE OD		THREAD NPTF
PM010622E	6	х	1/4

EQUAL STRAIGHT CONNECTOR



PART NO.	TUBE OD	
PM0404E	4	
PM0405E	5	
PM0406E	6	
PM0408E	8	
PM0410E	10	
PM0412E	12	
PM0415E	15	
PM0418E	18	
PM0422E	22	

REDUCING ELBOW CONNECTOR



PART NO.	TUBE OD	TUBE OD
PM210604E	6 -	4
PM210804E	8 -	4
PM210806E	8 -	6
PM211004E	10 -	4
PM211006E	10 -	6
PM211008E	10 -	8
PM211208E	12 -	8
PM211210E	12 -	10

REDUCING STRAIGHT CONNECTOR



PART NO.	TUBE OD	OD OD
PM200604E	6 -	4
PM200804E	8 -	4
PM200806E	8 -	6
PM201004E	10 -	4
PM201006E	10 -	6
PM201008E	10 -	8
PM201208E	12 -	8
PM201210E	12 -	10

STEM ELBOW



PART NO.	TUBE OD		STEM OD
PM220404E	4	-	4
PM220505E	5	-	5
PM220606E	6	-	6
PM220808E	8	-	8
PM221010E	10	-	10
PM221212E	12	-	12
PM221515E	15	-	15
PM221818E	18	-	18
PM22222E	22	-	22

EQUAL ELBOW



PART NO.	TUBE OD
PM0304E	4
PM0305E	5
PM0306E	6
PM0308E	8
PM0310E	10
PM0312E	12
PM0315E	15
PM0318E	18
PM0322E	22

RIGID ELBOW



PART NO.	TUBE OD	THREAD NPTF
PM480621E	6 x	1/8
PM480622E	6 x	1/4
PM480623E	6 x	3/8

for liquidS& inert gases

SWIVEL ELBOW

BSP Thread



PART NO.	STEM OD		THREAD BSP
PM090411E	4	X	1/8
PM090412E	4	X	1/4
PM090511E	5	X	1/8
PM090512E	5	X	1/4
PM090611E	6	X	1/8
PM090612E	6	X	1/4
PM090811E	8	X	1/8
PM090812E	8	X	1/4
PM090813E	8	X	3/8
PM091012E	10	X	1/4
PM091013E	10	X	3/8
PM091014E	10	X	1/2
PM091213E	12	X	3/8
PM091214E	12	X	1/2

SWIVEL ELBOW

BSPT Thread



PART NO.	TUBE OD		THREAD BSPT
PM090401E	4	X	1/8
PM090402E	4	X	1/4
PM090501E	5	X	1/8
PM090502E	5	X	1/4
PM090601E	6	X	1/8
PM090602E	6	X	1/4
PM090801E	8	X	1/8
PM090802E	8	X	1/4
PM090803E	8	X	3/8
PM091002E	10	X	1/4
PM091003E	10	X	3/8
PM091004E	10	X	1/2
PM091203E	12	X	3/8
PM091204E	12	X	1/2

EQUAL TEE



PART NO.	TUBE OD	
PM0204E	4	
PM0205E	5	
PM0206E	6	
PM0208E	8	
PM0210E	10	
PM0212E	12	
PM0215E	15	
PM0218E	18	
PM0222E	22	

REDUCING TEE



PART NO.	TUBE OD ENDS	TUBE OD BRANCH
PM3006AE	4	- 6
PM3018AE	18	- 15
PM3022AE	22	- 15

SWIVEL TEE

Centre Leg BSP Thread



PART	NO.	TUBE	Т	HREAD
		OD		BSP
PM10	00411E	4	х	1/8
PM10	00412E	4	X	1/4
PM10	00511E	5	X	1/8
PM10	00512E	5	X	1/4
PM10	00611E	6	X	1/8
PM10	00612E	6	X	1/4
PM10	00811E	8	X	1/8
PM10	00812E	8	X	1/4
PM10	00813E	8	X	3/8
PM10)1012E	10	X	1/4
PM10)1013E	10	X	3/8
PM10)1014E	10	X	1/2
PM10)1213E	12	X	3/8
PM10)1214E	12	X	1/2

SWIVEL TEE

Centre Leg BSPT Thread



PART NO.	TUBE OD		THREAD BSPT
PM100401E	4	x	1/8
PM100402E	4	X	1/4
PM100501E	5	X	1/8
PM100502E	5	X	1/4
PM100601E	6	X	1/8
PM100602E	6	X	1/4
PM100801E	8	X	1/8
PM100802E	8	X	1/4
PM100803E	8	X	3/8
PM101002E	10	X	1/4
PM101003E	10	X	3/8
PM101004E	10	X	1/2
PM101203E	12	X	3/8
PM101204E	12	X	1/2

SWIVEL MALE RUN TEE

BSP Thread



PART NO.	TUBE OD	1	HREAD BSP
PM110411E	4	х	1/8
PM110412E	4	X	1/4
PM110511E	5	X	1/8
PM110512E	5	X	1/4
PM110611E	6	X	1/8
PM110612E	6	X	1/4
PM110811E	8	X	1/8
PM110812E	8	X	1/4
PM110813E	8	X	3/8
PM111012E	10	X	1/4
PM111013E	10	X	3/8
PM111014E	10	X	1/2
PM111213E	12	X	3/8
PM111214E	12	X	1/2

SWIVEL MALE RUN TEE


BSPT Thread



PART NO.	TUBE OD		THREAD BSPT
PM110401E	4	х	1/8
PM110402E	4	X	1/4
PM110501E	5	X	1/8
PM110502E	5	X	1/4
PM110601E	6	X	1/8
PM110602E	6	X	1/4
PM110801E	8	X	1/8
PM110802E	8	X	1/4
PM110803E	8	X	3/8
PM111002E	10	X	1/4
PM111003E	10	X	3/8
PM111004E	10	X	1/2
PM111203E	12	X	3/8
PM111204E	12	X	1/2

John Guest Adaptability

Standard **Super Speedfit** products can be coupled together to form integral new fittings.



BULKHEAD CONNECTOR



PART NO.	TUBE OD
PM1204E	4
PM1205E	5
PM1206E	6
PM1208E	8
PM1210E	10
PM1212E	12

For 1/4" x 6mm size see page 11

REDUCER



PART NO.	STEM OD		TUBE OD
PM060504E	5	-	4
PM060604E	6	-	4
PM060605E	6	-	5
PM060804E	8	-	4
PM060805E	8	-	5
PM060806E	8	-	6
PM061006E	10	-	6
PM061008E	10	-	8
PM061208E	12	-	8
PM061210E	12	-	10
PM061510E	15	-	10
PM061512E	15	-	12
PM061815E	18	-	15
PM062215E	22	-	15
PM062218E	22	-	18

ENLARGER



PART NO.	TUBE OD	STEM OD	
PM130405F	5 x	4	

STEM ADAPTOR

BSP Thread



PART NO.	STEM OD	1	THREAD BSP
PM050411E	4	x	1/8
PM050412E	4	X	1/4
PM050511E	5	X	1/8
PM050512E	5	X	1/4
PM050611E	6	X	1/8
PM050612E	6	X	1/4
PM050811E	8	X	1/8
PM050812E	8	X	1/4
PM050813E	8	X	3/8
PM051012E	10	X	1/4
PM051013E	10	X	3/8
PM051014E	10	X	1/2
PM051213E	12	X	3/8
PM051214E	12	X	1/2
PM051513E	15	X	3/8
PM051514E	15	X	1/2
PM051814E	18	X	1/2
PM052214E	22	X	1/2
PM052216E	22	х	3/4

TWO-WAY DIVIDER



PART NO.	TUBE OD
PM2304E	4
PM2308E	8
PM2310E	10

TWO-WAY DIVIDER



PM2315E	15	_
ART NO.	TUBE OD	

For the new BDA Approved Twin Recirc. Python for coolant water feed and return

STEM ADAPTOR

BSPT Thread



PART NO.	STEM OD		THREAD BSPT
PM050401E	4	х	1/8
PM050402E	4	X	1/4
PM050501E	5	X	1/8
PM050502E	5	X	1/4
PM050601E	6	X	1/8
PM050602E	6	X	1/4
PM050801E	8	X	1/8
PM050802E	8	X	1/4
PM050803E	8	X	3/8
PM051002E	10	X	1/4
PM051003E	10	X	3/8
PM051004E	10	X	1/2
PM051203E	12	X	3/8
PM051204E	12	X	1/2

PLUG



PART NO.	STEM OD	
PM0804R	4	_
PM0805R	5	
PM0806R	6	
PM0808R	8	
PM0810R	10	
PM0812R	12	
PM0815E	15	
PM0818E	18	
PM0822E	22	

4mm - 12mm sizes in red 15mm - 22mm sizes in black 8mm size also available in black Part No. PM0808E

TUBE TO HOSE STEM



PART NO.	STEM OD		HOSE ID
PM250604E	6	-	4
PM250806E	8	-	6
PM251008E	10	-	8

OFFSET CONNECTOR



PART NO.	TUBE OD	TUBE OD
NC657	12	- 8

END STOP



PART NO.	TUBE OD
PM4612E	12
PM4615E	15
PM4622E	22

U-BEND



PART NO.	TUBE OD
PMUB15E	15

FEMALE ADAPTOR



PART NO.	TUBE OD		THREAD
PM450411E*	4	х	1/8 BSP
PM450611E	6	X	1/8 BSP
PM450612E*	6	X	1/4 BSP
PM450812E	8	X	1/4 BSP
PM450813E	8	X	3/8 BSP
PM451015FE*	10	X	5/8 BSP
PM451215FE	12	х	5/8 BSP

* With thread seal. Other sizes no seal.



White Polypropylene Fittings

The PPM Range of metric size push-fit fittings are produced in white polypropylene and fitted with EPDM seals.

Polypropylene has the advantage of being more chemically resistant than acetal.

Working Pressures and Temperatures

Water 10 BAR at 20°C

4 BAR at 60°C intermittent hot water

Minimum Temperature 1°C

Other technical information is shown on page 36.



EQUAL STRAIGHT CONNECTOR



PART NO.	TUBE OD	
PPM0408W PPM0412W	8 12	

STEM ELBOW



PART NO.	STEM TUBE OD OD
PPM220808W	8 - 8
PPM221212W	12 - 12

PLUG



PART NO.	STEM OD	
PPM0808W	8	

REDUCING STRAIGHT CONNECTOR



 PART NO.
 TUBE OD
 TUBE OD

 PPM201512W
 15
 12

EQUAL TEE



PPM0208W 8
PPM0212W 12

DIVIDER



PART NO. TUBE OD PPM2312W 12

EQUAL ELBOW



PART NO. TUBE OD PPM0308W 8 PPM0312W 12

REDUCER



PART NO. STEM TUBE OD OD PPM061512W 15 - 12



Acetal Angle Stop Valves

John Guest Angle Stop Valves are manufactured in Acetal with EPDM 'O' rings. They incorporate a single check valve and a 1/4 turn chromium plated ball valve.

The valves are for use with potable water. For use with other potable liquids please refer to our Customer Services Department for guidance.

The valves are not to be used with compressed air, explosive gases, petroleum spirit and other fuels or for heating systems.

Working Pressures and Temperatures

Water 12 Bar at 20°C

6 Bar at 65°C

ACETAL ANGLE STOP VALVE •



PART NO.	TUBE OD	TUBE OD BRANCH
ASV3	15mm	1/4"
ASV4	15mm	3/8"



PART NO.	THREAD BSP	THREAD BSP	TUBE OD BRANCH	
ASV7	3/8	3/8	3/8	
ASV8	1/2	1/2	3/8	
ASV9	3/8	3/8	1/4	
ASV10	1/2	1/2	1/4	

Acetal Elbow Stop Valves

The Elbow Stop Valve has an Acetal body and is fitted with EPDM seals and a brass nut.

Suitable for applications in the Drinks Dispense and Pure Water Industries.

The Valves should not be used with compressed air, explosive gases, petroleum spirits and other fuels or for heating systems.

Working Pressures and Temperatures

Water 10 Bar at 23°C

7 Bar at 65°C

ACETAL ELBOW STOP VALVE •



PISVBTC1214 3/8 1/2

1/4 Turn Valves. These valves have been designed to allow temporary servicing of downstream equipment and must only be used in the fully open or fully closed position.

DO NOT USE THESE VALVES:

- · In a partially open position to control flow.
- · To provide a permanent termination.
- Without tubing assembled or plugged (or threaded connections sealed).
- · As a tap or "faucet".

1/4 Turn Valves are indicated by this marker '•'

Polypropylene Shut-Off Valve

The PP Range of shut-off valves are produced in polypropylene and fitted with EPDM seals. Polypropylene has the advantage of being more chemically resistant than acetal.

The valves are for use with potable water. For use with other potable liquids please refer to our Customer Services Department for guidance.

The valves are not to be used with compressed air, explosive gases, petroleum spirits and other fuels or for heating systems.

Working Pressures and Temperatures

Water 10 Bar at 20°C

4 Bar at 60°C

Minimum Temperature 1°

For advice on the use of 1/4 turn valves see Technical Specification on page 36.

White polypropylene for Potable Water

SPEEDFIT TO SPEEDFIT •



PART NO.	TUBE OD
PPSV040808W	1/4
PPSV041212W	3/8
PPMSV040606W	6mm
PPMSV040808W	8mm
PPMSV041010W	10mm
PPMSV041212W	12mm

8mm also available with mounting clip supplied unassembled **PPMSV04KIT**

SPEEDFIT TO FEMALE •



TUBE OD	THREAD NPTF
1/4	1/4
3/8	1/4
	OD 1/4

1/4 Turn Valves. These valves have been designed to allow temporary servicing of downstream equipment and must only be used in the fully open or fully closed position.

DO NOT USE THESE VALVES:

- · In a partially open position to control flow.
- · To provide a permanent termination.
- Without tubing assembled or plugged (or threaded connections sealed).
- · As a tap or "faucet".

1/4 Turn Valves are indicated by this marker '•'

MOUNTING CLIP



SPEEDFIT TO MALE •

PART NO. TUBE THREAD OD NPTF

PPSV010822W 1/4 1/4 PPSV011223W 3/8 3/8

ПП

PART NO.

SVMC-06 For 6mm and 1/4" For 10mm and 3/8"

The mounting clip is designed to give a very firm grip. A twisting action is needed to remove the valve. The clip can be used with either shut off valve. When used with the short handle version, valves can be banked together.



Acetal Shut-Off Valve

John Guest acetal shut-off valves have a brand new full bore mechanism and are especially designed for the Brewing and Soft Drinks Industries and for potable water.

They are also suitable for air and inert gases such as N₂/CO₂.

The range includes valves with short and long handles to operate a 1/4 turn on off action.

Some valves are available with or without mounting clip. Others have integral mounting bosses.

Working Temperatures & Pressures


Air	-20°C	10 bar
Air / Potable Liquids	+1°C +23°C +65°C	10 bar 10 bar 7 bar

For cleaning and sanitising and for advice on the use of 1/4 turn valves see Technical Specification on page 36.



Can also be used with N²/CO² to a maximum temperature of 50°C. When being used with N²/CO², the valve should be installed in accordance with The British Beer and Pub Association Code of Practice.

Grey acetal for liquids & inert gases





PISV04KIT-SH 3/8 supplied unassembled

SHUT OFF VALVE • Long Handle

PISV0412S 3/8
PISV0416S 1/2



ANGLE STOP VALVE •

PART NO. TUBE OD NC2555 3/8

supplied unassembled

The John Guest 3/8" Angle Stop Valve features double 'O' rings in each of the Speedfit ports and has been developed for a wide range of applications including foodstuffs, potable liquids and air.

1/4 Turn Valves. These valves have been designed to allow temporary servicing of downstream equipment and must only be used in the fully open or fully closed position.

DO NOT USE THESE VALVES:

- · In a partially open position to control flow.
- To provide a permanent termination.
- Without tubing assembled or plugged (or threaded connections sealed).
- · As a tap or "faucet".

1/4 Turn Valves are indicated by this marker '•'



Check Valves & Service Valves Single Check Valves

Produced at the request of leading companies in the Drinks Dispense Industry, the Super Speedfit acetal Single Check Valve ensures protection against reversal of flow.

The low headloss design and fast installation time makes the valve the ideal selection. The valve is designed for use with liquids, it is not suitable for air and vacuum applications.

Working Pressures and Temperatures

10 Bar at 20°C 7 Bar at 65°C intermittent hot water Minimum Temperature 1°C Typical 'crack open' pressure 0.02 Bar

Technical information other than working pressures and temperatures shown on page 36.



SINGLE CHECK VALVE



PART NO.	OD	
1/4SCV 5/16SCV	1/4" 5/16"	
3/8SCV	3/8"	

For use with liquids only.

SINGLE CHECK VALVE



PART NO.	TUBE OD
6SCV	6mm
10SCV	10mm
12SCV	12mm

For use with liquids only.

SINGLE CHECK VALVE



NC2718	1/4	
PART NO.	TUBE OD	

WRAS approved materials only, fittings approval not possible due to higher crack-open pressure (5psi). For use with liquids only.

- Valves with low fixed cracking pressure (i.e 10cm water column), that have not been activated for some time may take several seconds to re-seal.
- It is the responsibility of the end user to verify that the product is suitable for his specific application.
- It is also recommended that the non-return valve is regularly checked and maintained.







Double Check Valve

Double Check Valves ensure the prevention of contamination arising from back syphonage, back flow and cross connection.

A spring loaded internal check valve is sited either side of the test cock and an arrow identifies the direction of flow. The low headloss design and fast installation time makes this unit the ideal selection. The valve can be mounted in any position.

The valve can also be used for domestic hot and cold water supplies.

Working Pressures and Temperatures

10 Bar at 20°C

7 Bar at 65°C intermittent hot water

Technical information other than working pressures and temperatures shown on page 36.

Service Valves

Speedfit Service Valves are ideally suited to provide a temporary shut-off facility in a drinks dispense situation.

The valve consists of a ball mechanism operated by means of a screwdriver slot

Push in connections make for a fast installation time, especially in confined spaces.

The valves can also be used for domestic hot and cold water supplies.

Working Pressures and Temperatures

Bar at 20°C

Bar at 65°C intermittent hot water

Technical information other than working pressures and temperatures shown on page 36.

DOUBLE CHECK VALVE



For use with liquids only.

SERVICE VALVE •



PART NO. TUBE OD 15SV 15mm

DOUBLE CHECK SERVICE VALVE •

15mm



15DCSV 15mm For use with liquids only.

For use with liquids only.



1/2ISV 1/2" For use with liquids only.

1/4 Turn Valves. These valves have been designed to allow temporary servicing of downstream equipment and must only be used in the fully open or fully closed position. DO NOT USE THESE VALVES:

· In a partially open position to control flow.

- · To provide a permanent termination.
- · Without tubing assembled or plugged (or threaded connections sealed).
- · As a tap or "faucet".

1/4 Turn Valves are indicated by this marker '•'

LLDPE Tubing

The John Guest PE Range of plastic tubing is produced in Linear Low Density Polyethylene for cold and intermittent hot water applications.

Our tubing provides the benefits of a wide range of temperature and pressure suitability, broad chemical compatibility and is made from non contaminating materials. Common applications being water purification, water conditioners, ice makers and misting systems. LLDPE is more robust than traditional low or medium density polyethylene and is recommended for use with cold and intermittent hot water.

Our tubing is made from FDA approved materials and is NSF International certified.

John Guest Polyethylene tubing is designed for use with John Guest Super Speedfit Push-fit fittings, John Guest Shut-Off Valves and virtually all standard tubing connectors.

10 8 Co Strong

Sizes Available

PART NO.	OD	ID LENGTH	COIL RADII	MINI BEND	TU	BE (COL	OUF	R SU	FFI>	(
PE-08-BI-0500F-	1/4"(0.250")	0.170"	500 FT	1.00"	N	В	R	Ε	W	G	Υ	0	* *
PE-08-BI-1000F-	1/4"(0.250")	0.170"	1000FT	1.00"	N	В	R	Е	W	-	Υ	0	* *
PE-10-CI-0500F-	5/16"(0.312")	0.187"	500 FT	1.13"	N	В	R	Е	W	G	Υ	0	* *
PE-12-EI-0500F-	3/8"(0.375")	0.250"	500 FT	1.25"	N	В	R	Е	W	G	Υ	0	*
PE-16-GI-0250F-	1/2"(0.500")	0.375"	250 FT	2.50"	N	В	R	Е	W	G	Υ	0	*
PE-04025-0100M-	4mm	2.5mm	100m	25mm	N	В	R	Е	W	G	Υ	0	* *
PE-0604-0100M-	6mm	4mm	100m	25mm	N	В	R	Е	W	G	Υ	0	* *
PE-0806-0100M-	8mm	6mm	100m	30mm	N	В	R	Ε	W	G	Υ	0	* *
PE-1007-100M-	10mm	7mm	100m	32mm	N	В	R	Е	W	G	Υ	0	*
PE-1209-100M-	12mm	9mm	100m	63mm	N	В	R	Е	W	G	Υ	0	*
PE-15115-0100M-	15mm	11.5mm	100m	100mm	-	В	R	Е	-	G	-	-	

The suffix letter denotes tube colour as shown below ie PE-08-BI-0500F-N (denotes natural). Colour suffix in black text are generally in stock and available in minimum order quantities of 2 coils. Suffix in red text are non standard and are subject to minimum order quantities unless in stock and will incur a longer lead-time.

- * denotes products shown in red have a minimum order quantity of 50 coils.
- ** denotes products which are shown in red have a minimum order quantity of 100 coils.

Tube Tolerances

1/4" to 1/2"	+0.001/-0.004"
4mm	+0.05/-0.07mm
6mm to 12mm	+0.05/-0.10mm
15mm	+0.10/-0.10mm

Standard Colours Available

SUFFIX Other special colours W Ν В available on request:-**NATURAL BLUE BLACK RED** WHITE Orange (O) Green (G) Yellow (Y)

15mm size only available in Blue, Red, Black and Green.

8mm size only available in Natural, Blue, Black, Red and White. For other colours we suggest you use 5/16".

Black tubing is UV stabilized.

Sizes lours et flexible **NSF 61**

Working Temperatures and Pressures - LLDPE

TUBE OD		TUBE ID	
1/4" 5/16" 3/8" 4mm 6mm 10mm	x x x x x	0.170" 0.187" 0.25" 2.5mm 4mm 7mm	230 psi @70°F 16 bar @20°C 120 psi @150°F 8 bar @ 65°C
1/2" 8mm 12mm 15mm	x x x x	0.375" 6mm 9mm 11.5mm	150 psi @70°F 10 bar @20°C 90 psi @150°F 6 bar @65°C

1 Bar = 14.5 psi (approx.)

Maximum Working Temperature 150°F at pressures shown in chart above.

For temperatures above 150°F customers should refer to our Technical Help Desk.

The above maximum temperatures and pressures do not take chlorine content into account. This could reduce service life.

Please note maximum pressure rating for a 'system' depends on the lowest rated component, eg. most John Guest fittings have a different rating from the tube ratings shown above.

Burst Pressures are approximately 3 times the maximum working pressure.

Pneumatics Applications

John Guest LLDPE tube is suitable for pneumatic applications providing pressure is maximum 10 bar @ 20°C (150psi @ 70°F). At elevated temperatures(50°C+) mineral oil will degrade LLDPE tube and, therefore, LLDPE tube used in pneumatic circuits should be periodically checked and replaced if necessary.

Tube Inserts

If the tube is used in a warm water system a tube insert is necessary.

Exposure to Ultraviolet Light

Only black tube should be installed in areas exposed to any light if biofilm growth is considered an issue. In this case other colours must be protected from exposure to light. Black tube is also UV stabilised and can be installed where exposed to direct sunlight (UV).

Chemical Resistance

For use of LLDPE with chemicals or potentially aggressive liquids, please refer to our Technical Service Department.

NOTE: When using cleaning agents or other potentially aggressive liquids, please ensure compatibility with tubing and fittings. LLDPE is not recommended for mineral oils, gases and fuels or high pressure compressed air / pneumatic systems.

Potable Water Applications

John Guest LLDPE tubing is suitable for potable cold water applications with a maximum chlorine content of 4 parts per million (4 ppm). Heating water above 70°F (20°C) and or pressures above the maximum will significantly reduce service life. Direct exposure to sunlight will also significantly reduce its useful service. As part of good practice tubing should be inspected regurlarly. If there is any evidence of damage, hardening or cracking it should be replaced immediately.

Accessories

COLLET COVERS



The slip-on Collet Cover shown in the illustration prevents accidental removal or tampering with tubing. Tubing can be inserted with the Collet Cover already attached to the fittings or the cover can slide into position afterwards. The cover is easily removed when required and comes in a variety of colours for colour coding.

Colours available - Suffix indicates colours

E = Black Y = Yellow B = BlueR = Red S = Grey G = Green

INCH SIZE

PART NO.	TUBE OD	
PM1904S	5/32	
PI1906S	3/16	
PI1908S	1/4	
PM1908S	5/16	
PI1912S	3/8	
PI1916S	1/2	

Please indicate by suffix, colour required or grey will be supplied.

METRIC SIZE

METRIC SIZE		
PART NO.	TUBE	
	OD	
PM1904E	4	
PM1905E	5	
PM1906E	6	
PM1908E	8	
PM1910E	10	
PM1912E	12	
PM1915E	15	
PM1918E	18	
PM1922E	22	

15mm to 22mm sizes available in black as standard, white red or blue

Please indicate by suffix, colour required or black will be supplied.

FLOW BEND CLIP



	OD
PM2608S	8mm/5/16
PM2610S	10mm/3/8
PM2612S	12mm/1/2

Designed to support tube and eliminate kinking.

TUBE INSERT



PART NO. TUBE OD ID TSI250S 3/8 1/4 TSI312S 3/8 5/16 TSI375S 1/2 3/8 PART NO. TUBE OD ID	TSM1209S	12mm	- 9mm
OD ID TSI250S 3/8 1/4 TSI312S 3/8 5/16 TSI375S 1/2 3/8		OD	ID
OD ID TSI250S 3/8 1/4 TSI312S 3/8 5/16	PART NO.	TUBE	TUBE
OD ID TSI250S 3/8 1/4	TSI375S	1/2	3/8
OD ID	TSI312S	3/8	5/16
	TSI250S	3/8	1/4
		OD	ID
	PART NO.		

TUBE INSERT



PART NO.	TUBE OD	TUBE ID	
TSM10N	10	7	
TSM1209S	12	9	
TSM15N	15	11.5	

PI LIG



PART NO.	STEM OD	
PM0804R	4	
PM0805R	5	
PM0806R	6	
PM0808R	8	
PM0810R	10	
PM0812R	12	
PM0815E	15	
PM0818E	18	
PM0822E	22	

4mm - 12mm sizes in red. 15mm - 22mm sizes in black.

8mm size also available in black Part No. PM0808E.

COLLET LOCKING TOOL



ICLT/2 3/16 to 1/2

TUBE CUTTER



PART NO.

PART NO.

TS NIP

BLADES

Suitable for up to 12mm tube.

PIPE CUTTER



PART NO.

JG-TS

Suitable for up to 22mm tube.

LOCKING CLIP



PART NO. TUBE OD TUBE

METRIC SIZE

PMC1815R 15mm



Secures the collet in its position to prevent an accidental disconnection of the tube.

Technical Specification

Working Pressure and Temperature Range

Super Speedfit fittings are suitable for the following pressures and temperatures.

Temp.	Pressure		
	5/32" - 5/16" 4mm - 8mm	3/8" -1/2" 10mm - 22mm	
Air			
- 20°C	16 Bar	10 Bar	
Potable Liquids and Air			
+1°C	16 Bar	10 Bar	
+20°C	16 Bar	10 Bar	
+65°C	10 Bar	7 Bar	

Also suitable for vacuum

Depending on the tube used, under certain conditions fittings may be used at higher pressures and temperatures. Please refer to our Customer Services Department for guidance. Note 1 Bar = 14.5 PSIG.

Tube Types

Plastic Tube - Polyethylene, nylon and polyurethane conforming to the tolerances shown below. For soft tubing or thin wall tube we recommend the use of tube inserts

Braided Tube - Use of Tube to Hose Stems listed on pages 11, 16, 18, 21 and 26 is essential when using tube. Use of clamps to retain braided tube on barbs is recommended.

Metal Tube (soft) - Brass, copper or mild steel conforming to the tolerances below

Metal Tube (hard) - We do not recommend Super Speedfit fittings for hard metal or chromium plated tubes.

For stainless steel and other polished metal tubes we recommend the use of Superseal fittings. These are shown on page 9 of this brochure. It is essential that outside diameters be free from score marks and that the tube be deburred before inserting the fitting.

Tube Tolerances

Super Speedfit fittings are offered for tubes with outside diameters to the following tolerances.

Size (inches)	5/32 - 3/16	1/4 - 1/2
Tolerance (inches)	+0.001 / -0.003	+0.001 / -0.004
Size (mm)	4mm - 5mm	6mm - 22mm
Tolerance (mm)	+0.05 / -0.07	+0.05 / -0.10

Installation and System Testing

Fittings and tube should be kept clean and undamaged before use.

All tube and fittings installations must be pressure tested after installation to ensure system integrity before handing over to the final user. See also "How to make a connection".

1/4 Turn Valves

These valves have been designed to allow temporary servicing of downstream equipment and must only be used in the fully open or fully closed position. **DO NOT USE THESE VALVES:** In a partially open position to control flow; to provide a permanent termination; without tubing assembled or plugged (or threaded connections sealed, or as a tap or "faucet".

Chemicals

For use with chemicals or other potentially aggressive liquids, please refer to our Customer Services Department. In general, use only water or oil based paint. DO NOT ALLOW CONTACT WITH Cellulose based paint, paint thinners or strippers, solder flux or aggressive cleaners (see Cleaners and Sanitising). Keep away from ozone generators such as electric motors, mercury vapour lamps and high voltage electrical equipment.

Super Speedfit fittings are not recommended for use with explosive gases, petroleum spirits, and other fuels or for central heating systems.

Collet Covers

Are available as additional security against removal of the tube or to provide a simple means of colour coding. The cover is offered in a range of six colours. Please see page 26 of this brochure.

Food Quality

NSF standard 51 listed fittings in this brochure are produced in Food and Drug Administration (FDA) compliant materials and are therefore recommended for food quality applications. The majority of fitting in this catalogue are also supported by a John Guest declaration of compliance to European Regulation (EC) no.1935/2004

Maximum Torque Values for Plastic Threads BSP, BSPT & NPT.

Plastic threads are not generally as strong as brass threads. Customers and end users should be aware of this when choosing products for their applications. Overtightening of plastic threads will cause undue stress and eventual cracking and leakage. The maximum torque figures for BSP and BSPT threads used on John Guest fittings in mating threads conforming to the relevant BS or International thread standards are shown below.

	Threads		
	1/8 - 1/4 3/8 - 1/2 3/4		
Max. Torque	1.5Nm	3.0Nm	4.0Nm

John Guest recommend OEM customers to consider replacing threaded ports with the more modern Cartridge Systems.

It is recommended that all installations are checked prior to use to determine that a seal has been made.

Maintenance and Replacement Intervals

John Guest products generally require little maintenance but as a minimum we recommend routine visual inspection. Frequency of visual inspection will depend on severity of application and risk of failure. If after visual inspection John Guest products appear damaged, cracked, charred, discoloured, heat distorted or corroded they should be replaced. Any product that is or appears to be leaking should be replaced.

Product life is affected by the severity of the application, the hostility of the working environment and contact with aggressive chemicals or liquids. It is therefore important that specific replacement intervals be considered by specifiers/users/customers based on previous service life or when failure could result in unacceptable downtime, damage or injury risk.

Cleaners and Sanitising of Fittings

The external surfaces of John Guest products must not come into contact with oxidising or acidic cleaners and sanitising agents, for example (but not limited to) those below pH 4, high in sodium hypochlorite level (bleach) or containing hydrogen peroxide. Our plastic material suppliers recommend ECOLAB Oasis 133 as a suitable cleaner for the external surfaces of products manufactured by John Guest.

Several different methods exist for sanitising the internal surfaces of fluid systems, including sodium hypochlorite, hydrogen peroxide, chlorine dioxide or ozone. It is entirely the responsibility of the end user to determine if the chosen method is suitable for use with John Guest products over the planned working life of the system. However, to avoid unnecessary early failure, John Guest requires that the disinfection solution must be immediately flushed out at all draw off points with fresh, wholesome water at the end of the disinfection period. The solution must not be left in the system. Disinfection solutions must only come into contact with historication solution the whole fitting must be replaced immediately. Polypropylene fittings offer greater resistance to aggressive chemicals than Acetal fittings but do not have the same mechanical properties. John Guest polypropylene fittings are generally designated by the part number prefix PP or PPM.

Side Loads


John Guest products are not designed to be used whilst under side load as this may adversely affect their ability to function long-term. Always ensure tubes have good alignment with the fitting. They must also not be subjected to any form of impact or other damage, such as being hit or dropped, even accidently. If fittings have damaged or suffered an impact, they should be replaced immediately. John Guest warranty does not cover loss caused by any form of damage.

Warranty

Whilst we give a warranty against defects in manufacture or materials, it is the responsibility of the specifier to ensure that fittings and related products are suitable for their application. The installation must be carried out correctly in accordance with our recommendations, complying with recognised codes of practice and relevant national standards, and be properly maintained. Please refer to our terms and conditions of sale.



Notes	



John Guest International Limited



John Guest Limited

Horton Road, West Drayton, Middlesex UB7 8JL, UK. Tel: (00 44) (0) 1895 449233 E: info@johnguest.com

johnguest.com







John Guest USA Inc.

180 Passaic Avenue, Fairfield, New Jersey, 07004-7085, USA

T: (001) 973 808 5600 E: info@jgusa.com



John Guest S.A.

143 - 147 Avenue Charles Floquet, Parc Gustave Eiffel, 93593 Le Blanc-Mesnil, Cedex, France T: (00 33) (0)1 48 65 52 29 E: info@johnguest.fr



John Guest GmbH

Ludwig-Erhard-Allee 30, D-33719 Bielefeld, Germany T: (00 49) (521) 972 560 E: info@johnguest.de



John Guest Czech s.r.o.

Vrbenská 2290, CZ-37001 Česke Budějovice, Czech Republic T: (00 420) (387) 002 040 E: info@johnguest.cz

John Guest Polska Sp. z.o.o.



UI. Starofęcka 7, PL 61-361 Poznan, Poland T: (00 48) (61) 87 80 408 E: info@johnguest.pl



John Guest s.r.l.

Via Vicenzo Lancia 13, 10038 Casabianca Verolengo (Torino), Italy T: (00 39) (011) 957 5880 E: info-italia@johnguest.com



John Guest s.l.

C/ de La Electronica No. 7, Poligono Industrial La Ferreria, Montcada i Reixac, 08110 Barcelona, Spain T: (0034) (93) 575 0027 E: jgspain@johnguest.com



John Guest Korea Limited

A-dong 112 & 212 ho, Togisanup2cha, Jisiksanup Center, 61 Ganam-ro, Seo-gu, Incheon, South Korea T: (00 82) (32) 584 3370 E: info@johnguest.co.kr



John Guest Pacific Limited

81 Apollo Drive, Roseland 0632, Auckland, New Zealand T: (00 64) (9) 8281353 E: info@johnguest.co.nz



John Guest Pacific Limited (Australia)

Unit 6, 33 Nyrang Street, Lidcombe, Sydney, N.S.W. 2141, Australia

T: (00 61) (2) 9737 9088 E: info@johnguest.com.au

Product Selection and Installation

John Guest fittings and related products are specifically designed and manufactured by John Guest to the Technical Specifications set out in the John Guest Product Catalogues. All John Guest fittings and related products should be selected, installed, used and maintained in accordance with these Technical Specifications. It is the customer's / user's responsibility to ensure that John Guest fittings and related products are suitable for their intended applications, and are properly installed and maintained and are used in accordance with the Technical Specifications. It is also the customer's user's responsibility to provide it's customers with any relevant technical information about John Guest products it supplies them.

The company has a policy of continuous research and development and reserves the right to amend without notice the specification and design of all products illustrated in this catalogue. John Guest reserve the right to change the colour and shape of products. Photographs are for illustration purposes only.

Subject to our Terms and Conditions of Sale available on request.

JG°, John Guest° and Speedfit° are registered trademarks of John Guest Limited © Copyright 2018.